

Orangewood

2023-2024 Family Survey Fall 2023





Summary

Topic Description	Results	Compa	Comparison	
Academic preparation	96%	96%	Washington Elementary School District	
District Climate	90%	89%	Washington Elementary School District	
Parent engagement	95%	97%	Washington Elementary School District	
Safety and behavior	81%	85%	Washington Elementary School District	
School Fit Families' perceptions of how well a school matches their child's developmental needs.	95%	96%	Washington Elementary School District	
School operations	88%	91%	Washington Elementary School District	
Social Awareness How well students consider the perspectives of others and empathize with them.	96%	96%	Washington Elementary School District	
Student support	94%	94%	Washington Elementary School District	
Supportive Relationships How supported students feel through their relationships with friends, family, and adults at school.	96%	96%	Washington Elementary School District	

129 responses





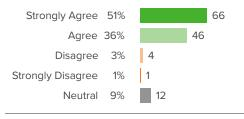
Academic preparation



96% Washington Elementary School District average: District

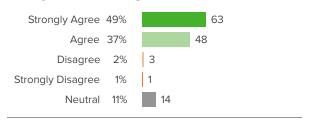
How did people respond?

Q.1: My child is being prepared to do well in the next grade level.



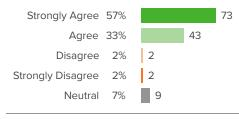
Favorable: 96%

Q.2: My child is receiving effective instruction.



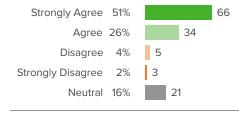
Favorable: 97%

Q.3: Teachers demonstrate that they believe my child can be successful.



Favorable: 97%

Q.4: Teachers give me specific information about how to help my child do well in school.



Favorable: 93%



District Climate

Your average

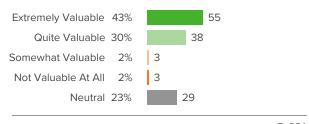
90%

129 responses

District average: **89%** Washington Elementary School District

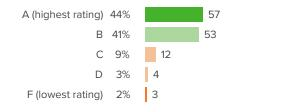
How did people respond?

Q.1: How valuable is the communication from the district office?



Favorable: **94%**

Q.2: The various departments in the district office support our school campuses. What grade would you assign the district office?



Favorable: 85%





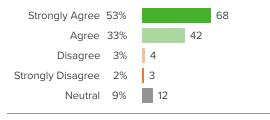
Parent engagement



97% Washington Elementary School District average: District

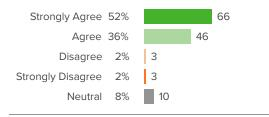
How did people respond?

Q.1: I am kept informed about my child's grades and academic progress.



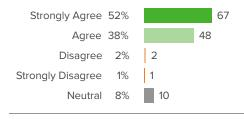
Favorable: 94%

Q.2: I am kept informed about activities like after school programs, parent workshops and other events.



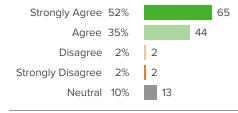
Favorable: 95%

Q.3: My child's teachers are available to discuss my child's learning needs with me.



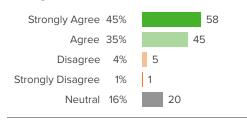
Favorable: 97%

Q.4: I know how to get involved in my child's education.



Favorable: 96%

Q.5: I feel that the feedback from students and community are valued and considered in decision making.



Favorable: 94%





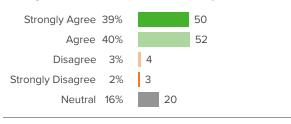
Safety and behavior

Your average 129 responses

85% Washington Elementary School District average: District

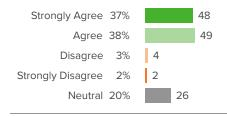
How did people respond?

Q.1: My child feels comfortable on campus.



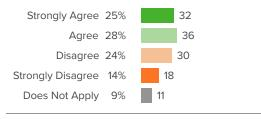
Favorable: 94%

Q.2: Teachers and students treat each other with kindness at this school.



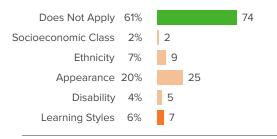
Favorable: 94%

Q.3: My child was not insulted, teased or harassed at this school.



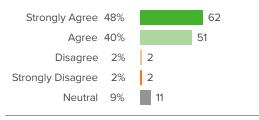
Favorable: 59%

Q.4: If my child was insulted or harassed at this school it was related to:



Favorable: 61%

Q.5: I am kept informed about my child's behavior.



Favorable: 97%





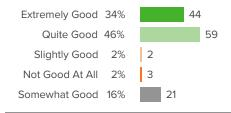
School Fit

Your average
95%
129 responses

District average: **96%** Washington Elementary School District

How did people respond?

Q.1: Given your child's cultural background, how good a fit is his/her school?



Favorable: 95%





School operations

Your average

129 responses

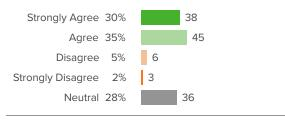
District average:

91%

Washington Elementary School District

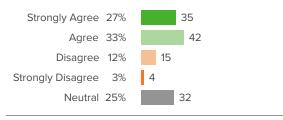
How did people respond?

Q.1: Healthy food is served for breakfast and lunch.



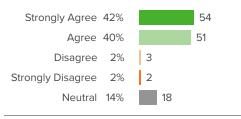
Favorable: 90%

Q.2: My child gets enough to eat at school.



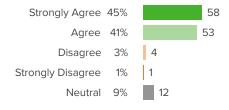
Favorable: 80%

Q.3: My child's school is clean and provides a safe and healthy environment.



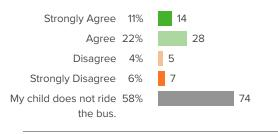
Favorable: 95%

Q.4: My child's school grounds, classrooms and outer building are well-maintained.



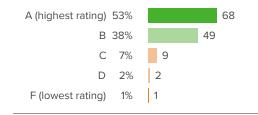
Favorable: 96%

Q.5: My child's school bus is on time most days.



Favorable: 78%

Q.6: How would you grade the overall quality of the school?



Favorable: 91%





Social Awareness

Your average 96%

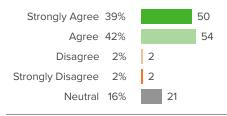
96% Washington Elementary School District average:

District

129 responses

How did people respond?

Q.1: Adults in this school are good examples of how we should treat each other (like respect, responsibility, and fairness).



Favorable: 96%





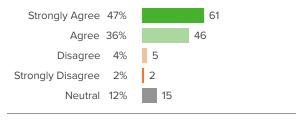
Student support



Washington Elementary School District average: District

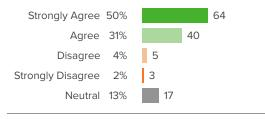
How did people respond?

Q.1: My child knows there is an adult at school whom they can go to for help with an academic problem.



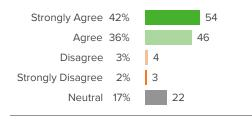
Favorable: 94%

Q.2: My child knows there is an adult at school whom they can go to for help with a personal problem.



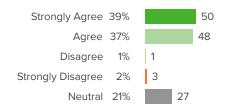
Favorable: 93%

Q.3: My child is excited about going to school.



Favorable: 93%

Q.4: The school staff makes decisions that are in the best interest of the students.



Favorable: 96%





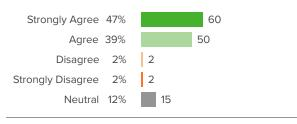
Supportive Relationships



96% Washington Elementary School District average: District

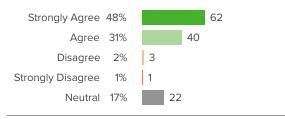
How did people respond?

Q.1: The school staff are available to talk to me.



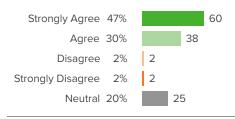
Favorable: 96%

Q.2: The principal or assistant principal is courteous and listens to my concerns.



Favorable: 96%

Q.3: The principal or assistant principal responds to my concerns in a professional manner, whether or not he or she agrees with my views.



Favorable: 96%



Background Questions

How did people res	pond?		
	-		
Q.1: What is your	child's	ace or ethnicity?	
Black	10%	2	
White	10%	2	
Asian	0%	0	
American Indian or Alaska Native		3	
Native Hawaiian/ Pacific Islander		0	
Hispanic or Latino	38%	8	
Two or More Races/Ethnicities		3	
Choose Not to Answer	14%	3	